

Why Upgrade or Migrate

Whilst the CEP7 Overload Relay has been a valuable part of NHP's Motor Protection Portfolio for over 18 years, this product is now obsolete from vendor with very limited stock remaining.

Now is the time to migrate to the CEP7-1 Electronic Overload Relay. The CEP7-1 is the next generation electronic overload relay. It has enhanced features to better safeguard your motor investments, including increased accuracy and repeatability, a self-powered design with lower heat dissipation, and optional expansion capabilities.

CEP7-1 Features and Benefits

- CEP7-1EE: Trip Class 10 and 20, manual reset only
- CEP7-1EF: Trip Class 10, 15, 20, 30, manual or automatic reset
- 5:1 wide current adjustment range to cover a variety of motor applications
- Supports both single- and three-phase operation in a single component
- A variety of accessories for enhanced protection:
 - Ground fault/jam
 - Remote reset and/or indication
 - Anti-tamper shields
 - DIN rail/panel mounting
 - External CT configurations
- Current measurement-based protection
- Electronic design and thermal memory
- Phase loss protection
- Self-powered and direct-mount design with CA7 contactors

Now is the time to migrate to the CEP7-1 Electronic Overload Relay



Obsolete CEP7



CEP7-1

Features Overview

The CEP7-1 Electronic Overload Relay is the newest technology for overload protection and supports both single- and three-phase operation in a single component.

Direct Mount Mechanical attachment



Test

Migration Options and Application

The CEP7-1 Electronic Overload Relay was designed with migration in mind for users looking to upgrade from a 2nd gen CEP7

- CEP7-1 improves application coverage with adjustable Trip Class 10 and 20 for the basic CEP7-1EE model
- Identical mounting footprint to CEP7 for direct mount configurations with CA7 contactors
- Equivalent overload performance, features and wiring as compared to 2nd gen CEP7
- CEP7-1 offers optional accessory modules which can be front-mounted on CA7 contactors for ease-of-access and minimising panel space



2nd Gen CEP7 Overload Types



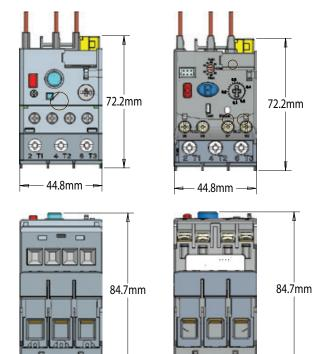
2nd Gen CEP/ Overload	rypes
CEP7-ED1	CEP7-EE
CEP7 Electronic Overload Relay	CEP7 Electronic Overload Relay
Basic	Advanced
0.145A	0.1800A
690V AC	690 / 1000V AC
50 / 60 Hz (sinusoidal)	50 / 60 Hz (sinusoidal)
-20+60°C	-20+60°C
Electronic	Electronic
10	_
-	10, 15, 20, 30
Manual Only	Automatic or Manual
5:1	5:1
6kV AC	6kV AC
Yes	Yes
Yes	Yes
No	With Accessory
No	With Accessory
Yes	Yes
Yes	Yes
CA7	CA7, CA9
Yes	Yes
	CEP7-ED1 CEP7 Electronic Overload Relay Basic 0.145A 690V AC 50 / 60 Hz (sinusoidal) -20+60°C Electronic 10 - Manual Only 5:1 6kV AC Yes Yes No No Yes Yes CA7

3rd Gen CEP7 Overload Types					
CEP7-1EE	CEP7-1EF				
CEP7-1 Electronic Overload Relay	CEP7-1 Electronic Overload Relay				
Basic	Advanced				
0.1100A (Single- or Three- phase)	0.1800A (Single– or Three– phase)				
690V AC (Contactor Mount) 1000V AC (Pass Through)	690V AC (Contactor Mount) 1000V AC (Pass Through)				
4565 Hz	4565 Hz				
-20+65°C	-20+65°C				
Electronic	Electronic				
-	_				
10, 20	10, 15, 20, 30				
Manual Only	Automatic or Manual				
5:1	5:1				
6kV AC	6kV AC				
Yes	Yes				
Yes	Yes				
No	With Protection Accessory				
No	With Protection Accessory				
Yes	Yes				
Yes	Yes				
CA7	CA7				
Yes	Yes				

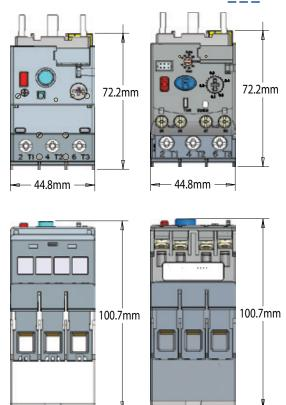
Dimensional Comparison of CEP7 to CEP7-1

The mounting footprint of the CEP7 as compared to the CEP7-1 is identical for direct-mount configurations with CA7 contactors. The mounting footprint of the CEP7 and CEP7-1 pass-through versions is also relatively the same, however, the CEP7-1 offers an extended current sensing range by comparison. In addition, the CEP7-1 offers its own dedicated selection of DIN rail/panel-mount adapters.

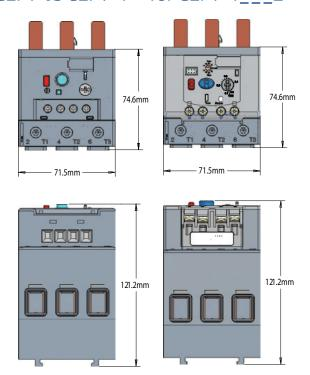
CEP7 vs CEP7-1 — for CEP7-1 **B**



CEP7 vs CEP7-1 — for CEP7-1 **D**



CEP7 vs CEP7-1 - for CEP7-1__**E**



Dimensions are shown in millimeters. Drawing scales vary by size of contactors and are intended to provide approximate visual comparisons only.

Frequently Asked Questions

What is the difference between EF and EE models?

The CEP7-1 portfolio is divided into two offerings: a Basic (Cat. No. CEP7-1EE) and Advanced (Cat. No. CEP7-1EF) version, supporting both single-and three-phase operation in a single component.

The Basic offering allows adjustable trip current and limited trip class selection.

The Advanced version offers the same adjustable trip current, a larger selection of trip classes, and the ability to connect additional accessory modules. Additional Information can be found in the CEP7-1 Tech Data Documentation from the NHP website.

What network communication options are available for the new CEP7-1?

There are no communication options available with the CEP7-1. If you require an overload relay with EtherNet/IP or DeviceNet communication capabilities, contact your local NHP Sales Representative for a solution.

Will there be separate catalogue numbers for single phase and three phase options?

No. Both CEP7-1 versions support single- and three-phase operation in a single component.

Is the CEP7-1 compatible with CAT7N DOL Starters?

The CEP7-1 is not compatible with CAT7N DOL enclosures. However, a new, compatible enclosure is anticipated for 2022. In the interim if you require an overload device for use with the CAT7N DOL Starter please select from the Sprecher + Schuh CT7N thermal overload range.

Type 2 Co-ordination with Tembreak Pro MCCB?

The new CEP7-1 can be used with Tembreak Pro MCCB's for Type 2 Co-ordination. NHP's Type 2 tables have been updated to include the CEP7-1 series, if you require a copy of these tables contact your local NHP Sales Representative.

Is there a thermistor input module available for CEP7-1?

There is no thermistor input option or module available with the CEP7-1 range. If you require a thermistor input device for use with motor protection then consider Sprecher + Schuh RT7-E2 thermistor relay product or contact your local NHP Sales Representative for a solution.

Are CEP7 2nd generation accessories compatible with CEP7-1, and vice versa?

Most CEP7 2nd generation accessories are not suitable for use with CEP7-1 product and vice versa. However, the Remote Indication and Display (Cat. No. CEP7-ERID) and Ground Fault Sensors (Cat. No. CEP7-CBCT_) can be used with either series of products.

For support contact your local NHP Sales Representative.

Component Cross-reference Information


For this migration, there are two types of replacement categories as classified by NHP / Sprecher + Schuh. The following tables reference both replacement categories depending on the overload configuration. Examples of both categories are also provided below but are for reference only. Other configurations can and will vary by application.

Example 1 – CEP7/CEP7-1 Direct-Mount to CA7

Example 2 – CEP7 Mounted to CA6 Contactor/CEP7-1 Pass-Thru Overload Requiring External CTs

Direct Replacement









Current Transformer Kit (Cat. No. CTKIT***A) required which includes pass through overload and three current transformers

Direct Replacement¹⁾ a product that can be used in place of an earlier product without any user modifications or adjustments. A direct replacement provides backwards compatible form, fit, and function by emulating the earlier product.

 CEP7-1 is not compatible with CAT7N DOL enclosures. However, a new, compatible enclosure is anticipated for 2022. In the interim if you require an overload device for use with the CAT7N DOL Starter please select from the Sprecher + Schuh CT7N thermal overload range. **Engineered Replacement**

a product or family that can be used to migrate an earlier product or family and requires engineering changes to existing applications. An engineered replacement means that there is a form, fit or function change of the application that is not backward compatible and that does not emulate the earlier product.

Component Cross-reference Tables





Directly Mounted CEP7 Overload Relays, Manual Reset for Three Phase Applications

For Use With	2nd Generation		Replacement Category	3rd Generation	
	Amp Range	Catalogue No.		Amp Range	Catalogue No.
	Class 10 N	Nanual Reset		Class 10/20 I	Manual Reset Only
	0.10.5	CEP7-ED1AB	Direct Replacement -	0.10.5	CEP7-1EEAB
	0.21.0	CEP7-ED1BB	Direct Replacement -	0.21.0	CEP7-1EEBB
CA7-923	1.05.0	CEP7-ED1CB	Direct Replacement -	1.05.0	CEP7-1EECB
	3.216	CEP7-ED1DB	Direct Replacement —	3.216	CEP7-1EEDB
	5.427	CEP7-ED1EB	Direct Replacement —	5.427	CEP7-1EEEB
CA7-3055	945	CEP7-ED1FD	Direct Replacement	1155	CEP7-1EEFD

Directly Mounted CEP7 Overload Relays, Automatic or Manual Reset for Three Phase Applications

For Use With	2nd Generation		Replacement Category	3rd Generation	
	Amp Range	Catalogue No.		Amp Range	Catalogue No.
		30 Automatic ual Reset		Class 1030 Aut	omatic or Manual Reset
	0.10.5	CEP7-EEAB	Direct Replacement —	0.10.5	CEP7-1EFAB
	0.21.0	CEP7-EEBB	Direct Replacement —	0.21.0	CEP7-1EFBB
CA7-923	1.05.0	CEP7-EECB	Direct Replacement —	1.05.0	CEP7-1EFCB
	3.216	CEP7-EEDB	Direct Replacement —	3.216	CEP7-1EFDB
	5.427	CEP7-EEEB	Direct Replacement -	5.427	CEP7-1EFEB
	5.427	CEP7-EEED	Direct Replacement -	5.427	CEP7-1EFED
CA7-3055	945	CEP7-EEFD	Direct Replacement -	1155	CEP7-1EFFD
	1155	CEP7-EEQD	Direct Replacement -	1155	CEP7-1EFFD
	945	CEP7-EEFE	Direct Replacement	1155	No direct replacement; CEP7-1EFFD + CEP7-1EPD
CA7-6097	1890	CEP7-EEGE	Direct Replacement —	20100	CEP7-1EFGE
	60120	CEP7-EEVE	Direct Replacement —	20100	CEP7-1EFGE
CA9-116146	30150	CEP7-EEHJ	Engineered Replacement —	80400	CTKIT400A ¹⁾
CA9-190205	40200	CEP7-EEJJ	Engineered Replacement —	80400	CTKIT400A ¹⁾

Current transformer kit which includes one Allen-Bradley E100 overload relay (Catalogue No. 193-1EF*Z) and three current transformers, class 5P10. The overload relay in each kit, has the nominated current range on the setting dial.

Directly Mounted CEP7 Overload Relays, Automatic or Manual Reset for Three Phase Applications

For Use With	2nd Generation		Replacement Category	3rd Generation	
	Amp Range	Catalogue No.		Amp Range	Catalogue No.
	Class 1030 Automatic or Manual Reset			Class 1030 Auto	omatic or Manual Reset
CAC 115 100	30150	CEP7-EEHF	Engineered Replacement -	80400	CTKIT400A ¹⁾
CA6-115180	40200	CEP7-EEJF	Engineered Replacement -	80400	CTKIT400A ¹⁾
	40200	CEP7-EEJG	Engineered Replacement -	80400	CTKIT400A ¹⁾
CA6-210300	60300	CEP7-EEKG	Engineered Replacement -	80400	CTKIT400A ¹⁾
	100500	CEP7-EELG	Engineered Replacement -	120600	CTKIT600A 1)
CAC 630 060	120600	CEP7-EEMH	Engineered Replacement -	120600	CTKIT600A 1)
CA6-630860	160800	CEP7-EENH	Engineered Replacement -	160800	CTKIT800A 1)

DIN Rail / Panel Mount Pass Through CEP7 Overload Relays, Automatic or Manual Reset for Three Phase Applications

For Use With	2nd Generation		Replacement Category	3rd Generation	
	Amp Range Catalogue No.		Amp Range	Catalogue No.	
	Class 1030 Automatic or Manual Reset			Class 1030 Auto	omatic or Manual Reset
	1.05.0	CEP7-EECP	Direct Replacement —	1.05.0	CEP7-1EFCP
CA8-0912 CA7-923	3.216	CEP7-EEDP	Direct Replacement —	3.216	CEP7-1EFDP
	5.427	CEP7-EEEP	Direct Replacement	5.427	CEP7-1EFEP

Directly Mounted CEP7 Overload Relays, Automatic or Manual Reset for Single Phase Applications

For Use With	2nd Generation		Replacement Category	3rd Generation	
	Amp Range	Catalogue No.		Amp Range	Catalogue No.
	Class 1030 Automatic or Manual Reset			Class 1030 Auto	omatic or Manual Reset
	1.05.0	CEP7S-EEPB	Direct Replacement —	1.05.0	CEP7-1EFCB
CA7-923	3.216	CEP7S-EERB	Direct Replacement —	3.216	CEP7-1EFDB
	5.427	CEP7S-EESB	Direct Replacement	5.427	CEP7-1EFEB
CA7-3055	945	CEP7S-EETD	Direct Replacement —	1155	CEP7-1EFFD
CA7-6097	1890	CEP7S-EEUE	Direct Replacement —	20100	CEP7-1EFGE

DIN Rail / Panel Mount Pass Through CEP7 Overload Relays, Automatic or Manual Reset for Single Phase Applications

For Use With	2nd Generation		Replacement Category	3rd Generation	
	Amp Range	Catalogue No.		Amp Range	Catalogue No.
	Class 1030 Automatic or Manual Reset			Class 1030 Auto	omatic or Manual Reset
	1.05.0	CEP7S-EECP	Direct Replacement —	1.05.0	CEP7-1EFCP
CA8-0912 CA7-923	3.216	CEP7S-EEDP	Direct Replacement —	3.216	CEP7-1EFDP
C/(/)23	5.427	CEP7S-EEEP	Direct Replacement	5.427	CEP7-1EFEP

Current transformer kit which includes one Allen-Bradley E100 overload relay (Cat. No. 193-1EF*Z) and three current transformers, class 5P10. The overload relay in each kit, has the nominated current range on the setting dial.

For Use With		2nd Generation		Replacement Category	Replacement Category		3rd Generation		
		Catalogue No.				For Use With	Catalogue No.		
Side Mount Mo	odules								
		CEP7-ERR		Direct Replacement —	-	CEP7-1EF	CEP7-1ERR		
		CEP7-EJM		Direct Replacement —	-	CEP7-1EF	CEP7-1EGJ		
Side mount to a	iny	CEP7-EPT		Direct Replacement —	-	-	No direct replacement		
CEP7-EE_, CEP7	S-EE_	CEP7-ETN		Direct Replacement —	-	-	No direct replacement		
		CEP7-EDN		Direct Replacement —	-	-	No direct replacement		
		CEP7-EPRB		Direct Replacement —	-	-	No direct replacement		
Side mount to a	•	CEP7-EGF		Direct Replacement ———	-	CEP7-1EF	CEP7-1EGJ		
CEP7S-EE, must CEP7-CBCT_ Cu		CEP7-EGJ		Direct Replacement ———	-	CEP7-1EF	CEP7-1EGJ		
All modules wit	h DIP switches	CEP7-EMC		Direct Replacement —	-	CEP7-1EGJ	CEP7-1EMC		
Accessories									
CEP7-EJM, CEP7-EGF, CEP7-EGJ, CEP7-EPT, CEP7-ERR		CEP7-ERID		Direct Replacement ———	-	CEP7-1ERR, CEP7-1EGJ	CEP7-ERID		
CEP7-ED1B, CEP7(S)-EEB		CEP7-EPB		Direct Replacement —	-	CEP7-1B	CEP7-1EPB		
CEP7-ED1D, CEP7(S)-EED		CEP7-EPD		Direct Replacement —	-	CEP7-1D	CEP7-1EPD		
CEP7(S)-EEE		CEP7-EPE		Direct Replacement —	-	CEP7-1E	CEP7-1EPE		
All CEP7-ED1, C	EP7-EE	CEP7-BC8		Direct Replacement —	-	CEP7-1	CEP7-1BC8		
CEP7 all		CEP7-EMRA	1	Direct Replacement ———	-	CEP7-1	CEP7-1EMRA		
CEP7 all		CEP7-EMRD)	Direct Replacement CEP		CEP7-1	CEP7-1EMRD		
CEP7 all		CEP7-EMRJ		Direct Replacement — –		-	No direct replacement		
CEP7 all		CEP7-EMRZ	01	Direct Replacement —	-	-	No direct replacement		
CEP7 all		CEP7-EMRZ	24	Direct Replacement —	-	CEP7-1	CEP7-1EMRZ		
CEP7 all		CEP7-EMRZ48		Direct Replacement —	-	CEP7-1	No direct replacement		
CEP7-ED1 (all), CEP7-EE_B, CEP7-EE_D, CEP7-EE_E, CEP7-EE_P		CEP7-ERA		Direct Replacement ———	-	CEP7-1	CEP7-1ERA		
CEP7 Ground F	ault Sensor Sel	ection							
CA7-937		45A CE	EP7-CBCT1	Direct Replacement		-	Still current		
For use with	CA7-985	90A CE	EP7-CBCT2	Direct Replacement —		-	Still current		
CEP7-EGF and CEP7-EGJ and	CA7-9 CA9-190	180A CE	EP7-CBCT3	Direct Replacement —		•	Still current		
contactor	CA7-9 CA9-400	420A CE	EP7-CBCT4	Direct Replacement ———		•	Still current		





NHP Training University (NTU)

Have you ever thought about increasing your skill set, but wanted to avoid boring lectures and the cost of further education? Now you can with NHP Training University (NTU)!

With new and interesting training modules introduced regularly, NTU is a constantly evolving free training program designed to help further your knowledge in key electrotechnology areas.

NTU is also compatible with tablet, mobile and desktop devices and all training is free.

So what are you waiting for? Put yourself on the path to success sooner!

How can I get involved?

To access the NTU content please reach out to NHP today.



What can I expect to learn?

Training modules include:

- Signalling Devices
- Panelboards & Load centres
- MCBs & RCDs
- Machine Safety Control Systems
- Hazardous Area
- Enclosures
- Climate Control
- EV Chargers
- Electromechanical Relays
- Contactors and Overloads
- Motorstarters and Controllers
- Operator Control Devices
- Variable Speed Drives

nhp.com.au SALES 1300 NHP NHP sales@nhp.com.au nhpnz.co.nz SALES 0800 NHP NHP sales@nhp-nz.com



nhp.com.au SALES 1300 NHP NHP sales@nhp.com.au

nhpnz.co.nz SALES 0800 NHP NHP sales@nhp-nz.com

NHP Electrical Engineering Products

A.B.N. 84 004 304 812 © COPYRIGHT NHP 2021 NHP25BCH 06/21